<u>minimag 20</u>

The FMB minimag 20 is a magazine for bar diameters of 2-23 mm.

It operates on the principle of a single-stage feed. The pusher does not tend to swing inwards, which allows for very economical material bar changeover times and a particularly stable process for drawing out even very thin material bars.

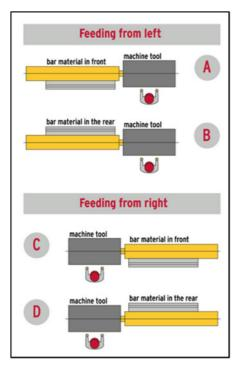
Area of application

Long-turning lathes with up to 23 mm nominal throughput gap, which process small diameter ranges permanently or occasionally.

Features

- Short material bar loading time due to single-stage feed principle
- Fast, simple changing of the inserts for efficient adaptation of the guide channel to different material diameters

Available installation situations



Ergonomic and simple operation

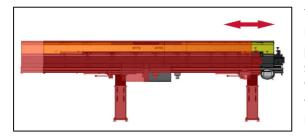
Mobile control panel



Easy handling of the FMB loading magazine is supported by a detachable user-friendly control panel. It can be combined with a high-performance programmable logic control (PLC) system to enable FMB to produce very flexible customer-specific special functions and processes.


Efficient, practical handling

Installation position



The optional shifting device makes it possible to move the loading magazine up to 400 mm away from the lathe. This practical feature increases accessibility to the lathe for service technicians, e.g. when replacing spindle liners, or, when switching variable lathes from short-turning to longturning mode, ensures the shortest distance between loading magazine and spindle stock at all times.

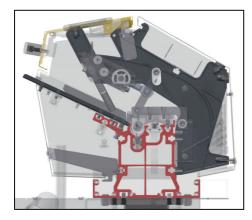
Guide channel inserts



The guide channel inserts are quick easy to replace so that the channel diameter can be adapted to the optimum diameter range of the material bars to be processed.

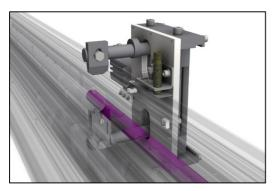
Stable design

Machine support



The torsion-resistant machine support of extruded aluminium forms the solid basis for the loading magazine. It also holds the diameter-related inserts for the guide channel.

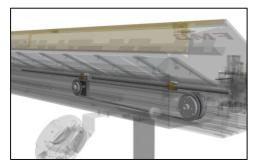
Material bar grippers



The stable gripper design guarantees secure drawing in of the material bar and removal of the remnant piece.


Optimum material bar guidance

Synchronizing device




When using a moving spindle stock (e.g. in long-turning mode), the synchronizing device uses a coupling system to couple the bar feed device of the loading magazine mechanically to the spindle stock, thus ensuring synchronisation with the movement of the pusher. As an option, the position during this movement can also be monitored by a sensor to prevent any possible collisions, e.g. when switching from short-turning to long-turning mode.

Steady




The steady at the end of the guide channel is adjustable and designed with jaws, enabling it to be used for round, square or hexagonal section materials. The steady has easily replaceable (material guides), enabling it to be set to the dimensions of the material bar, thus guaranteeing optimum guidance even of smalldiameter bars in a larger guide channel.

Telescopic tube



Telescopic tubes are used to bridge the gap when fitting a bar loading magazine to a lathe with a moveable spindle stock. FMB offers an optional package to suit each type of lathe, to ensure secure protection of the rotating bar and the best possible guidance.

Spindle stock steady



In addition to the use of a telescopic tube, FMB offers a moving steady for lathes with large travel distances along the Z axis and long spindles. This is linked to the spindle stock, thus offering an additional support point for the material bar in order to reduce the free length between the steady and the collet in the lathe. It reduces vibrations in the material bar and has a positive effect on the production quality of the parts.

Spindle liners



On request FMB can also supply spindle liners to match a substantial number of lathe types; these enable the spindle opening to be optimally adapted to match the guide channel diameter.

Technical data

Bar length ¹⁾	1600 mm	3200 mm	4200 mm
Bar diameter	2 - 23 mm	2 - 23 mm	2 - 23 mm
Loading capacity	200 mm	200 mm	200 mm
Remnant piece length (max)	420 mm	420 mm	420 mm
Loading time (approx.)	-	22 s	-
Feed speed	0-300 mm/s	0-300 mm/s	0-300 mm/s
Return speed	0-600 mm/s	0-600 mm/s	0-600 mm/s
Power requirement	1.5 kW	1.5 kW	1.5 kW
Compressed air connection	0.6 / 6 bar MPa	0.6 / 6 bar MPa	0.6 / 6 bar MPa
Weight without oil	400 kg	550 kg	650 kg

1) Special lengths on request